

#### **CHRISTIAN SCHOOLS SPORTS ASSOCIATION**

#### **CSSA General Meeting 2018**

Wednesday 21 November 2018 Tyndale Christian School

#### Attendance:

Linda Heslehurst **Executive Officer** Mark Wynn Cedars CC **Greenacre Baptist CCS Ebony Basher** Chris Atwood Nepean CS Ben Thomas Norwest CC Meredith Harvey Oxford Falls GS Richard Johnson AS Gavin Mitchell **Emily Lewers** Shire CS St Hurmizd APS Mariam Georges Sarah Steward Toongabbie CC Margaret Hull Tyndale CS

Amanda Butterworth
Matthew Kent
Belinda Wilsher
Merrilee Stone
Rebecca Clisdell
Stewart van Bentum
David Hyde
Peter Richardson
Christopher Lazarou
Johan Griesel
Rebecca Dillon

Assistant EO
Coffs Harbour CCS
Inaburra
Northcross
Oran Park AC
Oxford Falls GS
Richard Johnson AS
Shire CS
St Narsai ACC
Toongabbie CC
Tyndale CS

Kristy Martin Cedars CC Donna Kane Covenant CS Sarah Allen Kuyper CS Lisa Phillips Nth Beaches CS David Haes Oxford Falls GS Justin Cox Pacific Hills CS Wendy Strong Rouse Hill AC Helen Mirzai St Hurmizd APS Maria Keehan The Lakes CS Christie Barter Toongabbie CC Mark Wang Tyndale CS

#### **Apologies:**

Ben Robins
Jose' Monteiro
Michael Baldwin
Cameron Jelliffe
Dani Callegari
Debbie Robertson
Anthony Chapman
Ben Stubbs
Stephen Moore
Tamika Sutton

Belmont CC
Dubbo CS
Heritage CS
Greenacre Baptist CCS
Mamre AS
Narromine CS
Oran Park AC
Pacific Valley CS
St George CS
Wahroonga AS

Mark Hall
Warren Melville
Matthew Tolhurst
Julie Kennedy
Toby Coates
Daniel Nixon
Belinda Dell
Andrew Hutchinson
Victoria Tatian
Rachel James

Belmont CC
Dubbo CS
Inaburra
Mamre AS
Maitland CS
Nepean CS
Pacific Hills CS
Penrith CS
St Narsai ACC
William Carey CS

Ross Graham
John Rolland
Mel Kewley
Andrew McGillivray
Tim Woods
Lisa Mallard
Paul McConnell
Rob Archer
Nicole Bignell
Andrew Stewart

Calderwood CS Hunter CS Kuyper CS Green Point CC Mt Annan Nth Beaches CS Pacific Hills CS St George CS Summerland CC Wycliffe CS

| Item   | Response and Actions  |
|--|---|
| Devotions – Stephen Liggins Winmalee AC  | <ul> <li>→ The (Christian) Sporting Life</li> <li>→ Book release Mid 2019 Mathias Media</li> <li>→ See attached overview</li> </ul>   |
| 1. Financial Update  | <ul> <li>→ Resolve Consulting Accountants have been employed by CSSA to oversee the accounts.</li> <li>→ Bookkeeping operations, Training of CSSA Staff, Quarterly review &amp; assistance with BAS/PAYE remittances etc, Monthly review of balance sheet</li> <li>→ CSSA Accounts will be audited at the end of December 2018 &amp; presented at the 2019 AGM</li> </ul> |
| <ul> <li>2. CSSA Fees 2019</li> <li>Tier 1 \$6.67 + GST</li> <li>Tier 2 \$5.41 + GST</li> <li>Tier 3 \$2.99 + GST</li> </ul> per student in Yrs 3-6 and Yrs 7-12 | <ul> <li>→ CSSA Fees 2019 remain the same as 2018</li> <li>→ Tax Invoices will be sent to schools in January 2019 – based on August census numbers</li> </ul>   |

#### **CHRISTIAN SCHOOLS SPORTS ASSOCIATION**

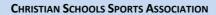
ABN 96 059 090 366 • PO Box 2424 Bomaderry 2541 NSW • <u>www.cssa.net.au</u> Executive Officer: Linda Heslehurst • P: 0418 685 898 • <u>linda@cssa.net.au</u>





## **CHRISTIAN SCHOOLS SPORTS ASSOCIATION**

| 3. CIS Fees 2019   |  |
|--|--|
| o \$5.95 + GST per student   | → List of CIS Member schools has been emailed out to schools   |
| Based on August census numbers   | → Tax Invoices have been sent out to schools   |
| <ul><li>4. CSSA Calendar 2019</li><li>o Primary State Super 8's GD</li></ul> | <ul> <li>→ Draft Calendar v3 can be downloaded from the CSSA website: <a href="https://www.cssa.net.au/calendar.html">https://www.cssa.net.au/calendar.html</a></li> <li>→ Recommendation – Reduce pitch size to 18m length measured stump to stump. For simplicity in measurement, stumps can be brought in at each end to the 2 front crease lines (17.7m)</li> </ul>  |
| Primary State Cricket KO   | <ul> <li>→ Recommendation – Reduce pitch size to to 18m length (as above) and reduce team size from 11 players on the field to 9 players per team on field at any given time. 7 players minimum are required to play the game &amp; 11 players maximum are allocated to a team</li> <li>→ Linda will confirm these recommendations with the convenor &amp; notify schools prior to the events in 2019</li> </ul> |
| <ul> <li>Primary State Softball GD</li> </ul>                                | <ul> <li>→ Change from Girls to Mixed</li> <li>9 players on field with no more than a maximum of 4 male players</li> <li>Batting order must alternate male and female</li> <li>Teams shall have no more than 2 males in the outfield, 2 males in the infield and 1 male in the pitcher/catcher position</li> </ul>   |
|  | <ul> <li>Recommendation – Introduce a Yr 3/4 State         Mixed T-Ball GD in 2020 held on the same day &amp;         same venue as the Primary State Mixed Softball         GD. This may have to be on a separate day to the         Secondary State Softball GD due to venue         restrictions</li> </ul>   |
| <ul> <li>Secondary State Futsal GD</li> </ul>                                | <ul> <li>→ Introduce a 15&amp;U Girls &amp; Boys State Futsal GD in 2019</li> <li>○ 15&amp;U Girls &amp; Boys – Thurs 12 September 2019</li> <li>○ OPEN Girls &amp; Boys – Friday 13 September 2019</li> </ul>   |



ABN 96 059 090 366 • PO Box 2424 Bomaderry 2541 NSW • <u>www.cssa.net.au</u> Executive Officer: Linda Heslehurst • P: 0418 685 898 • <u>linda@cssa.net.au</u>





### **CHRISTIAN SCHOOLS SPORTS ASSOCIATION**

| <ul> <li>Primary &amp; Secondary State</li> <li>Golf Championships</li> </ul> | → This is the 2 <sup>nd</sup> year the State Golf Championship has been cancelled due to lack of entries therefore it will <b>NOT</b> be offered as a State event in 2019. The event will be removed from the calendar. |
|---|---|
| 5. CIS Report   |   |
| o Activity Reports  | → See attached Report   |
| o CSSA Website  |   |
| o Convenors   |   |
| <ul> <li>CIS Sub-Committees</li> </ul>  |   |
| o Changes in 2019   |   |
| <ul> <li>Heads of Sport Conference</li> </ul>                                 |   |
| Close General Meeting 11.30am   |   |

Concussion Inservice 12:00pm – 1:30pm

**Presenter:** Phil Driscoll. Phil brings with him a wealth of experience working with the

St George Illawarra Dragons in the National Rugby League and Illawarra

Hawks in the National Basketball League

The following information can be downloaded from the CSSA website: <a href="https://www.cssa.net.au/meetings.html">https://www.cssa.net.au/meetings.html</a>

| Concussion_Inservice.pptx                   |
|---|
| Concussion_CommunitySportsEduction.pdf      |
| Concussion_SportsMedicineAustralia.pdf      |
| HeadSmart_InfoPack.pdf                      |
| Concussion_Recognition_Tool5.pdf            |
| FirstResponderApp_ConcussionRecognition.pdf |
| SCAT5_Child.pdf                             |
| SCAT5_Adult.pdf                             |
| Concussion_HeadInjury_RJAS_DraftPolicy2018  |



## 3. The Joy of Sport Sport's intrinsic value

'... like a champion rejoicing to run his course' (Psalm 19:5)

- The joys of participation and observation
- Think about, thank and glorify God
- When "good" becomes "God" ... the danger of idolatry

## 4. The Benefits of Sport Sport's instrumental value

Whatever happens, conduct yourself in a manner worthy of the gospel of Christ.'
(Philippians 1:27)

- Good character: Developing & displaying good character... not bad character.
- Friendships
- Outreach: Sport as a missionfield ... not a minefield
- Spiritual encouragement: building up ... don't tear down other believers
- Health: A healthy mind & body ... not destruction of the mind and body
- Travel: See the world ...

The (Christian) Sporting Life (or under some other title) Hopefully available from Matthias Media in mid 2019



# The (Christian) Sporting Life

Wednesday 21<sup>st</sup> November 2018 9.30–10.00am Christian School Sports Association General Meeting Wycliffe Christian School

## The (Christian) Sporting Life

Stephen Liggins

#### Introduction

'For everything God created is good, and nothing is to be rejected if it is received with thanksgiving.' (1 Tim 4:4)

- The love of sport ... a worldwide phenomena
- Why teach sport ... in a Christian school?
- Christians and sport ... a hot & cold relationship

#### 1. Playing by the Book What the Bible has to say about sport

'The LORD God took the man and put him in the Garden of Eden to work it and take care of it.' (Genesis 2:15)

- What's the point of sport?
- Bible passages speak of running the race, boxing, training, and winning a prize (1 Cor 9:24–27)
- God tells us to delight in creation (Gen 1:31).
- God tells us to develop creation (Gen 2:15) ... the cultural mandate ... this includes sport.
- Sport is a good gift of God it has intrinsic value ... and instrumental value
- The impact of sin on sport idolatry ... immorality

## 2. Past and Present The history of Christianity and sport

'Follow my example, as I follow the example of Christ.' (1 Corinthians 11:1)

- Games, gods & gore: Games & religion in the ancient world
- Running the race?: Games & Christianity in the early church.
- Harmless recreation?: Games & Christianity from the C5<sup>th</sup> to C18<sup>th</sup>
- Muscular Christianity?: Sport & Christianity in the C19<sup>th</sup>
  - Modern sport really developed in the C19<sup>th</sup>
  - o UK: public schools & churches promoted it
  - Seen as promoting character, community and (with evangelicals) outreach
  - USA: YMCA and Moody championed sport
  - $\circ\,$  Aust: imported and Australianised the UK view
  - But concerns over impact of professionalism, association with gambling, use of time (incl. Sunday sport), and sport as a "new religion"
- Modern sport: Sport & Christianity in the C20<sup>th</sup> & C21<sup>st</sup> ... a continuation of C19<sup>th</sup> trends
  - o A positive: Christian sports ministries
  - o A negative: "sportianity"
  - O How should Christians think about sport?



## CSSA General Meeting 2018

**CIS Report** 



CIS Performance Primary

CSSA year to date activity report 20/11/2018

#### CSSA

|               | NOMINAT     | IONS (Prin | mary and Se | condary)   | 111         | NOMINATIONS (Primary only) |             |            |             |            |             |            |
|---------------|-------------|------------|-------------|------------|-------------|----------------------------|-------------|------------|-------------|------------|-------------|------------|
|               | Females     |            | Males       |            | Total       |                            | Females     |            | Males       |            | Total       |            |
|               | Nominations | Selections | Nominations | Selections | Nominations | Selections                 | Nominations | Selections | Nominations | Selections | Nominations | Selections |
| AFL           |             |            | 16          | 1          | 20          | 1                          |             |            | 11          | 1          | 11          | 1          |
| Athletics     | 199         | 32         | 223         | 63         | 422         | 95                         | 68          | 11         | 67          | 19         | 135         | 30         |
| Baseball      |             |            | 11          | 4          | 11          | 4                          |             |            |             |            |             |            |
| Basketball    | 20          | 2          | 19          | 1          | 39          | 3                          | 10          | 1          | 10          | 1          | 20          | 2          |
| Cricket       | 7           | 2          | 29          | 2          | 36          | 4                          | 2           | 1          | 17          | 2          | 19          | 3          |
| Cross Country | 132         | 9          | 134         | 9          | 266         | 18                         | 50          | 5          | 52          | 3          | 102         | 8          |
| Diving        | 1           | 1          | 5           | 2          | 6           | 3                          | 1           | 1          | 3           | 2          | 4           | 3          |
| Football      | 38          | 8          | 40          | 9          | 78          | 17                         | 21          | 6          | 14          | 3          | 35          | 9          |
| Golf          | 4           | 4          |             |            | 4           | 4                          |             |            |             | 8          |             |            |
| Gymnastics    |             |            |             |            |             |                            |             |            |             |            |             |            |
| Hockey        | 35          | 4          | 25          | 6          | 60          | 10                         | 4           | 1          | 8           | 2          | 12          | 3          |
| Netball       | 36          | 9          |             |            | 36          | 9                          | 10          | 1          |             |            | 10          | 1:         |
| Rugby         |             |            | 62          | 8          | 62          | 8                          |             |            | 23          | 4          | 23          | 4          |
| Softball      | 17          | 6          |             |            | 32          | 12                         | 5           | 5          |             |            | 17          | 9          |
| Swimming      | 117         | 16         | 124         | 18         | 241         | 34                         | 43          | 6          | 41          | 8          | 84          | 14         |
| Tennis        | 5           | 2          | 10          | 2          | 15          | 4                          | 2           | 2          | 4           | 2          | 6           | 4          |
| Touch         | 31          | 5          | 31          | 1          | 62          | 6                          | 7           | 4          | 9           | 1          | 16          | 5          |
| Triathlon     | 28          |            | 34          |            | 62          | 3                          |             |            | ( )         |            |             |            |
| Volleyball    | 3           |            | 3           |            | 6           |                            |             |            |             |            |             |            |
| Water Polo    | 3           |            | 6           |            | 9           |                            |             |            |             |            |             |            |
| TOTAL         | 676         | 100        | 772         | 126        | 1467        | 232                        | 223         | 44         | 259         | 48         | 494         | 96         |

CIS Performance Primary

CSSA year to date activity report 20/11/2018

#### CSSA

|               | NOMINAT     | IONS (Prin | mary and Se | condary)   |             | NOMINATIONS (Primary only) |             |            |             |            |             |            |
|---------------|-------------|------------|-------------|------------|-------------|----------------------------|-------------|------------|-------------|------------|-------------|------------|
|               | Females     |            | Males       |            | Total       |                            | Females     |            | Males       |            | Total       |            |
|               | Nominations | Selections | Nominations | Selections | Nominations | Selections                 | Nominations | Selections | Nominations | Selections | Nominations | Selections |
| AFL           |             |            | 16          | 1          | 20          | 1                          |             |            | 11          | 1          | 11          | 1          |
| Athletics     | 199         | 32         | 223         | 63         | 422         | 95                         | 68          | 11         | 67          | 19         | 135         | 30         |
| Baseball      |             |            | 11          | 4          | -11         | 4                          |             |            |             |            |             |            |
| Basketball    | 20          | 2          | 19          | 1          | 39          | 3                          | 10          | 1          | 10          | 1          | 20          | 2          |
| Cricket       | 7           | 2          | 29          | 2          | 36          | 4                          | 2           | 1          | 17          | 2          | 19          | 3          |
| Cross Country | 132         | 9          | 134         | 9          | 266         | 18                         | 50          | 5          | 52          | 3          | 102         | 8          |
| Diving        | 1           | 1          | 5           | 2          | 6           | 3                          | 1           | 1          | 3           | 2          | 4           | 3          |
| Football      | 38          | 8          | 40          | 9          | 78          | 17                         | 21          | 6          | 14          | 3          | 35          | 9          |
| Golf          | 4           | 4          |             |            | 4           | 4                          |             |            |             | 8          |             |            |
| Gymnastics    |             |            |             |            |             |                            |             |            |             |            |             |            |
| Hockey        | 35          | 4          | 25          | 6          | 60          | 10                         | 4           | 1          | 8           | 2          | 12          | 3          |
| Netball       | 36          | 9          |             |            | 36          | 9                          | 10          | 1          |             |            | 10          | 1          |
| Rugby         |             |            | 62          | 8          | 62          | 8                          |             |            | 23          | 4          | 23          | 4          |
| Softball      | 17          | 6          |             |            | 32          | 12                         | 5           | 5          |             |            | 17          | 9          |
| Swimming      | 117         | 16         | 124         | 18         | 241         | 34                         | 43          | 6          | 41          | 8          | 84          | 14         |
| Tennis        | 5           | 2          | 10          | 2          | 15          | 4                          | 2           | 2          | 4           | 2          | 6           | 4          |
| Touch         | 31          | 5          | 31          | 1          | 62          | 6                          | 7           | 4          | 9           | 1          | 16          | 5          |
| Triathlon     | 28          |            | 34          |            | 62          | 3                          |             |            | 1           | 8          |             |            |
| Volleyball    | 3           |            | 3           |            | 6           |                            |             |            |             |            |             |            |
| Water Polo    | 3           | 3          | 6           |            | 9           |                            |             |            |             |            |             |            |
| TOTAL         | 676         | 100        | 772         | 126        | 1467        | 232                        | 223         | 44         | 259         | 48         | 494         | 96         |

CIS Performance Secondary

19%

19%

CSSA year to date activity report 8/11/2018

#### CSSA

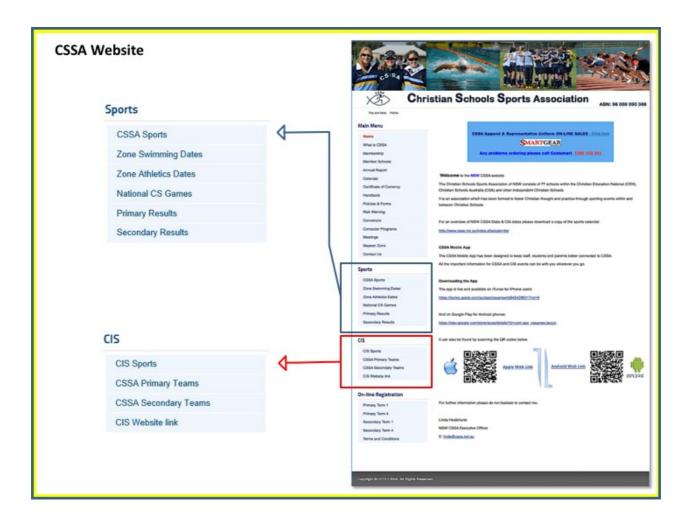
|               | NOMINAT     | IONS (Prin | mary and Se | condary)   | 1           | NOMINATIONS (Secondary only) |             |            |             |            |             |            |
|---------------|-------------|------------|-------------|------------|-------------|------------------------------|-------------|------------|-------------|------------|-------------|------------|
|               | Females     |            | Males       |            | Total       |                              | Females     |            | Males       |            | Total       |            |
|               | Nominations | Selections | Nominations | Selections | Nominations | Selections                   | Nominations | Selections | Nominations | Selections | Nominations | Selections |
| AFL           |             | 1011111    | 16          | 1          | 20          | 1                            |             | V          | 5           |            | 9           | 19         |
| Athletics     | 199         | 33         | 223         | 63         | 422         | 96                           | 131         | 22         | 156         | 44         | 287         | 66         |
| Baseball      |             |            | 11          | 4          | 11          | 4                            |             |            | 11          | 4          | 11          | 4          |
| Basketball    | 20          | 2          | 19          | 1          | 39          | 3                            | 10          | 1          | 9           |            | 19          | 1          |
| Cricket       | 7           | 2          | 29          | 2          | 36          | 4                            | 5           | 1          | 12          |            | 17          | 1          |
| Cross Country | 132         | 9          | 134         | 9          | 266         | 18                           | 82          | 4          | 82          | 6          | 164         | 10         |
| Diving        | 1           | - 1        | 5           | 2          | 6           | 3                            |             |            | 2           |            | 2           |            |
| Football      | 38          | 8          | 40          | 9          | 78          | 17                           | 17          | 2          | 26          | 6          | 43          | 8          |
| Golf          | 4           | 4          |             |            | 4           | 4                            | 4           | 4          |             |            | 4           | 4          |
| Gymnastics    |             |            | 3 3         |            |             |                              |             |            |             |            |             |            |
| Hockey        | 35          | 4          | 25          | 6          | 60          | 10                           | 31          | 3          | 17          | 4          | 48          | 7          |
| Netball       | 36          | 9          |             | (d - 1 - 1 | 36          | 9                            | 26          | 8          |             |            | 26          | 8          |
| Rugby         |             |            | 62          | 8          | 62          | 8                            |             |            | 39          | 4          | 39          | 4          |
| Softball      | 17          | 6          |             | 8          | 32          | 12                           | 12          | 1          |             |            | 15          | 3          |
| Swimming      | 117         | 16         | 124         | 18         | 241         | 34                           | 74          | 10         | 83          | 10         | 157         | 20         |
| Tennis        | 5           | 2          | 10          | 2          | 15          | 4                            | 3           |            | 6           |            | 9           |            |
| Touch         | 31          | 5          | 31          | 1          | 62          | 6                            | 24          | 1          | 22          |            | 46          | 1          |
| Triathlon     | 28          |            | 34          |            | 62          |                              | 28          |            | 34          |            | 62          |            |
| Volleyball    | 3           |            | 3           |            | 6           |                              | 3           |            | 3           |            | 6           |            |
| Water Polo    | 3           |            | 6           |            | 9           |                              | 3           |            | 6           |            | 9           |            |
| TOTAL         | 676         | 101        | 772         | 126        | 1467        | 233                          | 453         | 57         | 513         | 78         | 973         | 137        |

#### CIS Performance Secondary

CSSA year to date activity report 8/11/2018

#### CSSA

|               | NOMINAT     | IONS (Prin | nary and Se | condary)   |             | NOMINATIONS (Secondary only) |             |            |             |            |             |            |
|---------------|-------------|------------|-------------|------------|-------------|------------------------------|-------------|------------|-------------|------------|-------------|------------|
|               | Females     | Females    |             | Males      |             |                              | Females     |            | Males       |            | Total       |            |
|               | Nominations | Selections | Nominations | Selections | Nominations | Selections                   | Nominations | Selections | Nominations | Selections | Nominations | Selections |
| AFL           | 2000        |            | 16          | 1          | 20          | . 1                          |             | 2          | 5           |            | 9           | 3          |
| Athletics     | 199         | 33         | 223         | 63         | 422         | 96                           | 131         | 22         | 156         | 44         | 287         | 66         |
| Baseball      |             |            | 11          | 4          | 11          | 4                            |             |            | 11          | 4          | 11          | 4          |
| Basketball    | 20          | 2          | 19          | 1          | 39          | 3                            | 10          | 1          | 9           |            | 19          | 1          |
| Cricket       | 7           | 2          | 29          | 2          | 36          | 4                            | 5           | 1          | 12          |            | 17          | 1          |
| Cross Country | 132         | 9          | 134         | 9          | 266         | 18                           | 82          | 4          | 82          | 6          | 164         | 10         |
| Diving        | 1           | - 1        | 5           | 2          | 6           | 3                            |             | 0          | 2           |            | 2           |            |
| Football      | 38          | 8          | 40          | 9          | 78          | 17                           | 17          | 2          | 26          | 6          | 43          | 8          |
| Golf          | 4           | 4          |             |            | 4           | 4                            | 4           | 4          |             |            | 4           | 4          |
| Gymnastics    |             |            | 2 3         |            |             |                              |             |            |             |            |             |            |
| Hockey        | 35          | 4          | 25          | 6          | 60          | 10                           | 31          | 3          | 17          | 4          | 48          | 7          |
| Netball       | 36          | 9          |             | (d - 1 - 1 | 36          | 9                            | 26          | 8          |             |            | 26          | 8          |
| Rugby         |             |            | 62          | 8          | 62          | 8                            |             |            | 39          | 4          | 39          | 4          |
| Softball      | 17          | 6          | 3           | 8          | 32          | 12                           | 12          | 1          |             | 7          | 15          | 3          |
| Swimming      | 117         | 16         | 124         | 18         | 241         | 34                           | 74          | 10         | 83          | 10         | 157         | 20         |
| Tennis        | 5           | 2          | 10          | 2          | 15          | 4                            | 3           |            | 6           |            | 9           |            |
| Touch         | 31          | 5          | 31          | 1          | 62          | 6                            | 24          | 1          | 22          |            | 46          | 1          |
| Triathlon     | 28          |            | 34          |            | 62          |                              | 28          |            | 34          |            | 62          |            |
| Volleyball    | 3           |            | 3           | ¥ ·        | 6           |                              | 3           |            | 3           |            | 6           | 1          |
| Water Polo    | 3           |            | 6           |            | 9           |                              | 3           |            | 6           |            | 9           |            |
| TOTAL         | 676         | 101        | 772         | 126        | 1467        | 233                          | 453         | 57         | 513         | 78         | 973         | 137        |



#### **CSSA Website**

#### Sports

CSSA Sports

Zone Swimming Dates

Zone Athletics Dates

National CS Games

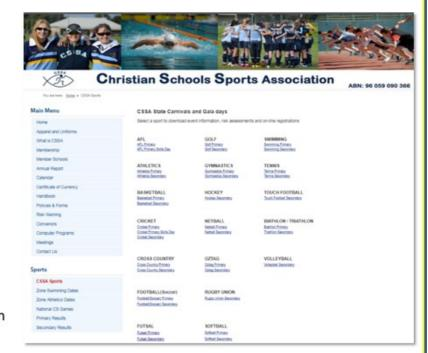
Primary Results

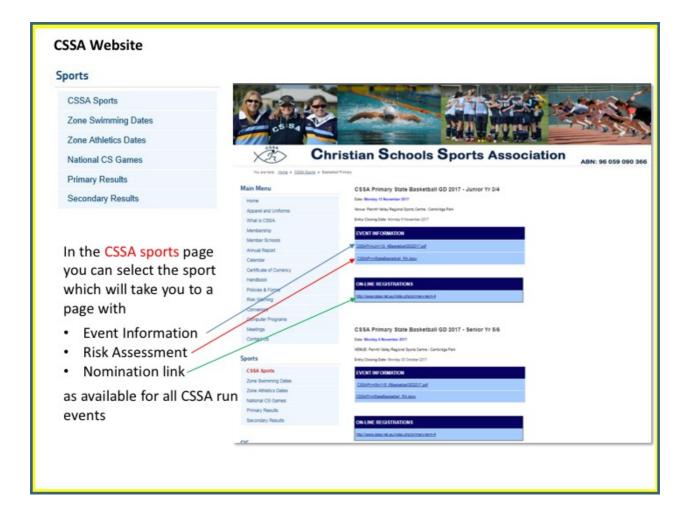
Secondary Results

In the CSSA sports page you can select the sport which will take you to a page with

- · Event Information
- · Risk Assessment
- · Nomination link

as available for all CSSA run events





#### **CSSA** Website

CIS CIS Sports **CSSA Primary Teams** 

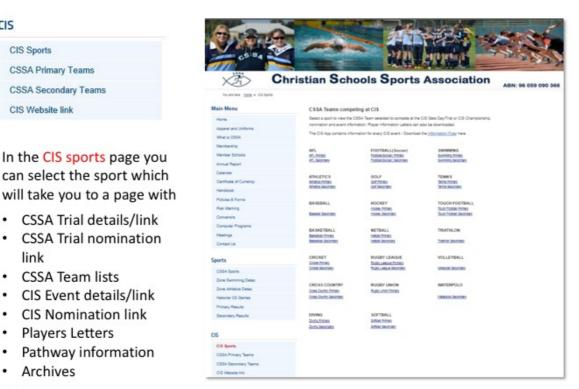
CSSA Secondary Teams

CIS Website link

In the CIS sports page you can select the sport which

- CSSA Trial details/link
- · CSSA Trial nomination link
- CSSA Team lists
- CIS Event details/link
- CIS Nomination link
- Players Letters
- · Pathway information
- Archives

for all CIS run events





#### **CSSA CIS convenors**

#### THANK YOU!

#### **Primary**

Boys Cricket – Gordon Bromhead (CSSA) Girls Football – Julie Kennedy (Mamre AS) Boys Football – Dean Knibbs (Wyong CCS) Girls Hockey – John Rolland (Hunter CS) Rugby League – Andrew Hutchinson (Penrith CS)

#### Secondary

Golf – Josh Davis (Carinya CS - Tamworth) Rugby League – Andrew Hutchinson (Penrith CS)

#### CIS sub-committees in 2019

#### Criteria

- Membership Tier 1 & 2 schools
- Over 100 students
- Primary and Secondary are considered to be separate

#### **Requirements of Committee Member**

- Sound knowledge / experience of the sport
- Attendance at 1-3 meetings (often conference call)
- · Attendance at the CIS event for that sport

#### Primary

1 committee member per school OR \$450 CIS Committee Levy (used to pay someone to do the job)

#### Secondary

1 committee member per school OR \$450 CIS Committee Levy (used to pay someone to do the job)

#### CIS in 2018

#### Changes

- · CIS independence from AIS is now complete, including address.
- CIS Website new in 2019 (expected roll out in December 2018).
- · CIS membership form unsure of how this works yet.

#### Calendar


Draft PDF available on CIS Website (under 'Events Calendar' LHS menu)

#### Fees

- Membership \$5.95 (+GST)
- Events \$25.03 (\$24.30)

#### **Events**

- Secondary Football 16&U is now the main pathway SO it is proposed now to be played on Monday/Tuesday with the Open Girls. Open Boys to be a reduced tournament on one day.
- Triathlon too many competitors so numbers of entries will be restricted to 60 per sector. If schools want to enter teams they need to complete an expression of interest form, located on the triathlon page of the CIS website. Rank your teams for each division 1-10. CIS will select 60 teams per division and let you know if your teams qualified. Expression of Interest Form is due Monday 26 November.
- Secondary Baseball has moved to Term 1, week 4.



## AIS Heads of Sport Conference 2018

- · Plenty of CSSA attendees
- · Great Venue: Crowne Plaza, Hunter Valley
- · Keynote Presenters were very good
  - \* Sir Graham Henry All Black coach
  - Craig Hassad Mindfulness in sport
  - Nicole Livingstone AFLW
- Range of topics discussed including
  - \* Team culture

  - Sport psychology
  - Disability athletes
  - \* eSafe sporting culture

  - \* Engaging and motivating students
  - Sport and academic relationship
  - \* Youth development through sport
  - \* Royal Commission Child sexual abuse in schools
  - Performance and technology
- Wonderful feedback
- · Back in 2019 and beyond!

